
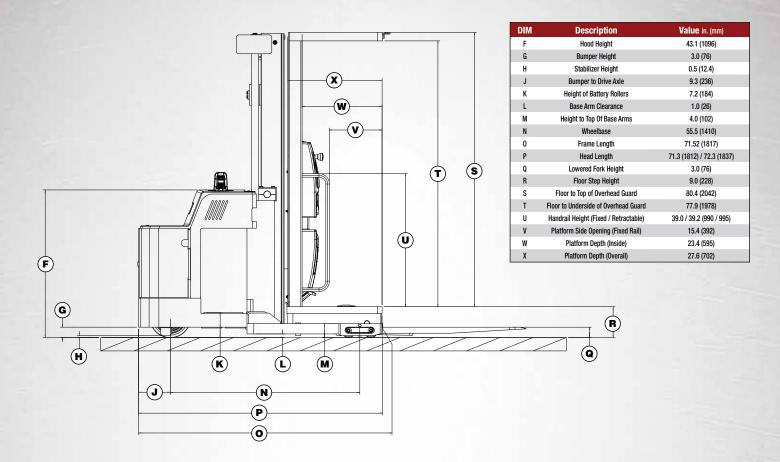
RBOMS3篇

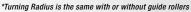


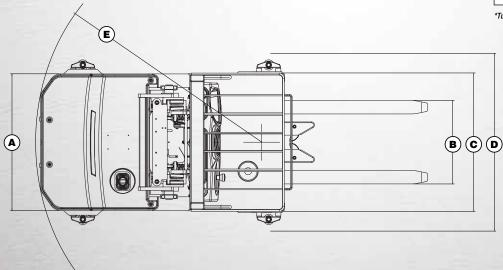
Standard OrderPicker

R30XMS₃ DIMENSIONS



DIM	Description	Value in. (mm)		
Α	Frame Width	40 (1016)		
В	Fork Width	20.9 to 28.0 (530 to 711)		
С	Platform Width	40.2 (1022)		
_	Overall Width (w/o Guide Rollers)	41.3 (1048) / 48.0 (1219)		
D	Overall Width (with Guide Rollers)	48.3 (1226) / 55.0 (1397)		
E	Turning Radius*	66.2 (1681)		





R30XMS₃ SPECIFICATIONS

	-	Manufacturer				HYSTER
	2	Model Designation				R30XMS3
١.	3	Power / Voltage				Electric / 24 Volts
GENERAL	4	Operation Type				Stand-up
	5	Rated Capacity			lb. (kg)	3000 (1361)
ᡖ	6	Load Center			in. (mm)	24 (609)
	7	Tire Type, front / rear		load / drive	Poly / Poly	
	8	Wheels (X=driven)			front / rear	4 / (1X)
	9	Mast - 2-Stage / 3-Stage (TOF)			in. (mm)	See Mast Chart
	10	Operator Clearance Height		in. (mm)	77.9 (1978)	
	11					4 / 1.75 (102 / 45)
	12	Fork Spread, Inside to Inside		Minimum / Maximum	in. (mm) in. (mm)	13 / 20 (330 / 508)
	13	Fork Spread, Outside to Outside		Minimum / Maximum	in. (mm)	21 / 28 (533 / 710)
Ş	14	Top of Fork, Mast Lowered			in. (mm)	3 (76)
DIMENSIONS	15	Head Length, length to face of c	perator deck	in. (mm)	71.3 / 72.3 (1812 / 1837)	
	16	Base Width 41" / width across	guide rollers	in. (mm)	41.3 / 48.3 (1048 / 1226)	
	17	_			in. (mm)	48 / 55 (1219 / 1397)
	18	Height, Standard 2 Stage Mast I		in. (mm)	89 (2261)	
	19	Operator Platform Size		Width / Depth	in. (mm)	40 / 27.5 (1016 / 698)
	20					66.2 (1681)
	21	Stacking Aisle, Zero Clearance 2 Stage / 3 Stage			in. (mm)	120.6 / 121.7 (3063 / 3091)
	22	Inersecting Aisle, equal aisles 4	0" x 48" pallet	in. (mm)	69.92 (1780)	
ż	23	Stability, Comply with ANSI?				YES
PERFORM.	24	ravel Speed * NL / RL			mph (km/h)	6 / 6 (9.6 / 9.6)
监	25	Lift Speed		NL / RL	ft/min	See Performance Chart
1	26	Lower Speed	1	NL / RL	ft/min	See Performance Chart
١	27	Truck Weight	Without Battery	NL	lb. (kg)	4266 (1935)
WT.	28	Axle Loading - Drive	Static with Max. Wt. Battery	NL / RL	lb. (kg)	3283 / 2282 (1489 / 1035)
	29	Axle Loading - Load Wheels	Static with Max. Wt. Battery	NL / RL	lb. (kg)	2183 / 6184 (990 / 2805)
S	30	Tire Size, Drive		in. (mm)	12 / 5.5 (305 / 140)	
WHEELS/TIRES		Tire Size, Loadwheel			in. (mm)	4.0 / 3.0 (102 / 76)
ELS	32	Wheelbase			in. (mm)	55.5 (1410)
里	33	Ground Clearance	No load , lowest point		in. (mm)	0.5 (14)
=	34	Ground Clearance	No load , center wheelbase		in. (mm)	1 (25.4)
	35	Brakes, Method of Control		Service / Parking		Foot
	36	Brakes, Method of Operation	I_	Service / Parking		Spring Applied / Electric Released
2	37	Battery Type				Lead Acid
ELECTRIC	38		Volts			24
	39	Total Constitution	Minimum Weight		lb. (kg)	900 (408)
	40	Traction Motor Control Method				AC Transistor
	41	Pump Motor Control Method				Contactor
	42	Number of Travel Speeds				Infinitely Variable

Right Angle Stack and Equal Intersecting Aisle dimensions provided with a 40" wide x 48" long pallet load, allowing zero clearance. *Speeds are the same in either direction, with or without rated load. Steer angle <10 degrees.

CERTIFICATION: These Hyster® lift trucks meet design specifications of Part II ANSI B56.1-1969, as required by OSHA Section 1910.178(a)(2) and also comply with Part III ANSI B56.1-revision in effect at time of manufacture. Certification of compliance with the applicable ANSI standards appears on the lift truck. Performance specifications are for a truck equipped as described under Standard Equipment on this Technical Guide. Performance specifications are affected by the condition of the vehicle and how it is equipped, as well as by the nature, condition of the operating area, proper service and maintenance of the vehicle. If these specifications are critical, the proposed application should be discussed with your dealer.

	Battery Specifications							
			Battery Dimensions				ı	
Number of Cells			Capacity 6 Hr Rate	"X" (Width)	"Υ" (Length)	"Z" (Height)	Weight	
1			amp hr (kwh)	in. (mm)	in. (mm)	in. (mm)	lb. (kg)	1
12	85	15	595 (13.9)	35.2 (895)	12.9 (327)	23.2 (589)	1130 (513)	ļ
12	100	15	700 (16.4)	35.2 (893)	12.9 (327)	23.1 (586)	1240 (562)	
12	110	15	770 (18.0)	35.2 (893)	12.9 (327)	23.2 (590)	1200 (544)	/



Battery Compartment Length is measured from front to rear. Battery Compartment Width is measured across truck. SB175 Amp "Red" Connector, Cable Polition B, Cable Length 16" (405mm). Maximum Cable Guage 1/0 AWG Battery with Id will NOT fit in battery compartment Amp Hour Capacity Min / Max 24 Volt truck 560 / 770. Battery Weight Range Min / Max 900 - 1200 lbs.

Trave	el Speeds	(24V)
Fork Height in (mm)	Steer Angle <10° mph (kph)	Steer Angle >10° mph (kph)
0 (0)	6.0 (9.7)	6.0 (9.7)
24 (610)	6.0 (9.7)	3.0 (4.8)
60 (1524)	6.0 (9.7)	2.4 (3.9)
116 (2946)	2.7 (4.3)	1.5 (2.4)
150 (3810)	1.0 (1.6)	1.0 (1.6)
>150 (3810)	No Travel*	No Travel*

Note: Speed limits are for trucks at operating temperature with fully charged battery. Speeds are the same in either direction, with or without rated load.

For lift heights between 24.0" (610 mm) and 150.0" (3810 mm), traction speed is reduced when steering angle exceeds 10°.

* Travel above 150.0" (3810 mm) fork height requires a High level traction option. Capacity reduction required.

Contact your local dealer for additional information.

STANDARD FEATURES AND OPTIONS

STANDARD EQUIPMENT

- 135" MFH / 89" OALH 2-Stage Anti-Rattle Mast 40.0" Wide X 27.5" Deep Operator Platform 42.0" x 1.5" x 4.0" Standard Taper Pin Type Forks 12.0" x 5.5" Black Polyurethane Drive Tire
- 4.0" x 3.0" Articulating Tandem High Load Compound Load Wheel 36.0" L x 13.5" W x 25.0" H Battery Compartment
- 175 Amp Red, Position B 16" Lead Length Battery Connector
- 24 Volt AC Electrical System
- Standard Application / Environmental Construction
- 41" Outside Dimension (Base Width) Basearms
- UL Classification Type "E"
- Key Switch Start
- Return to Center Steering Ergonomically Advanced Multi-Function Control Handle with Rotational Adjustment and Single Speed Lift/Lower
- Electric Park Brake Automatically Engaged / Foot Released
- Heavy Duty Pallet Clamp Automatically Engaged / Foot Released
- **AC Transistor Control**
- **AC Traction Motor**
- Single Hydraulic Pump and Motor
- Controller Area Network (CANbus) Communications
- On Demand Electric Power Steering
- AC Steer Motor
- Auto Deceleration System (ADS) with Regenerative Braking
- Graphic LCD Multi-Function Smart Display with Back Lighting
 - Hour Meters; Truck, Traction and Hoist Pump
 - Bar Graphic Battery Discharge Indicator
 - Low Battery Lift Interrupt
 - Performance Mode Selection and Indication
 - LED Status Indicators with Symbols
 - 4 Operator Selectable, Programmable Performance Modes
 - User Passwords and Operator Logs with History
 - Steer Wheel Angle Graphic Indication
 - Truck Inspection Check List
 - Truck Speed Indication in MPH or KPH
- Cantilever Style Overhead Guard
- Wire Mesh Screen Operator Guard
- Amber LED Strobe Continuous Operation with Key-on
- HySense Continuous Height Sensing
- Slack Chain Indication
- Shock Dampening Operator's Compartment Floor Mat Battery Power Disconnect Button
- Operator Convenience Station with Storage Areas, Trash Bin, Beverage & Clipboard Holders
- Full Body Harness and Operator Tether
- Battery Compartment Corrosive Resistant Steel Rollers Fixed Hoop Platform Side Rails
- Electric Horn
- Static Discharge Strap
- Operating Manual and Labels English
- 12-Month / 2,000-Hour Full Truck Warranty
- 24-Month / 4,000-Hour Powertrain Warranty

	Mast Performance					
	24V	Lifting Speed		Lowering Speed		
1		Empty	Rated Load	Empty	Rated Load	
	2-Stage	40 ft/min (0.203 m/s)	25 ft/min (0.127 m/s)	52 ft/min (0.264 m/s)	52 ft/min (0.264 m/s)	
	3-Stage	42 ft/min (0.213 m/s)	26 ft/min (0.132 m/s)	60 ft/min (0.305 m/s)	58 ft/min 0.295 m/s)	

NOTE: Performance specifications are for truck with Standard Equipment. Performance specifications are affected by the condition of the vehicle and how it is equipped as well as the nature and condition of the operating area. If these specifications are critical, the proposed application should be discussed with your dealer.

OPTIONAL EQUIPMENT

- 175 Amp Gray, Position B 16" Lead Length
- **Battery Spacer Group**
- Battery Stand
- Battery Puller
- Application / Environmental Construction
- Cooler/Freezer Package Operating Temperatures: 0° F to +120° F
- SubZERO Freezer Package Operating Temperatures Range: -40° to
- 48" Outside Dimension (Base Width) Basearms
- Safety Glass Shield
- Retractable Side Gates with Cushioning and Lift and Traction Cutout
- 6" Vertical Adjustable Operator Console
- Retractable Operator Tether with Full Body Harness or Medium Body
- Operator Tether with Medium Body Belt
- Heavy Duty Automatic Pallet Clamp with opening range from 2" to 6"
- Keyless Toggle switch
- Various Mast Options Available
- 36" or 48" Long Standard Taper Pin Type Forks
- Lift Limit without Push Button Override
- Lift Limit with Push Button Override
- Lowering Limit With Push Button Override High Level Traction above 150" with Restricted Steer
- Drive Tire
 - Polyurethane Red Diagonal Grooved (92 Durometer) Press-on
- Polyurethane Cream Vulkollan (94 Durometer) Press-on
- · Various Guidance Systems
 - Side Guide Rollers
 - Wire Guidance
 - Line Driver
- Various Light Packages
 - Dome Light and 2 Speed Fan Package Mounted on Top of Overhead Guard
 - Dome Light, 2 Speed Fan and Halogen Glass Lens Spot Light Package
 - Dome Light, 2 Speed Fan and LED Plastic Lens Spot Light Package
- 2 LED Plastic Lens Spot Lights Mounted Under Overhead Guard
- DC to DC Converter 25 amps / 300 watts @ 12 volts
- Multi-Turn Steering
- Audible Alarms Self Adjusting 82-102 db(A)
 - Back-Up Alarm Reverse Direction Activation
 - Motion Alarm Forward and Reverse Direction Activation
- Motion Alarm Continuous Operation with Key-on
- 2 Speed Upper Body Fan Console Mounted
- Parts Manual Printed or CD

Mast Dimensions					
	Maximum Fork Height (TOF) Overall Lowered Height Overall Extended Height				
	in. (mm)	in. (mm)	in. (mm)		
	135" (3429)	89" (2260)	222" (5638)		
2-Stage	147" (3735)	95" (2415)	234" (5943)		
	165" (4190)	105" (2565)	252" (6400)		
	195" (4953)	89" (2260)	282" (7162)		
2 Ctoro	213" (5410)	95" (2415)	300" (7620)		
3-Stage	228" (5790) *	101" (2565)	315" (8001)		
	240" (6096) *	105" (2665)	327" (8306)		

Lift heights over 240" (6096 mm) maximum fork height may require reduced capacity depending upon OEC dimensions.

* Capacity will be reduced with 228" and 240" Masts and 41" Outriggers. Refer to High Lift Sheets.



Hyster Company P.O. Box 7006 Greenville, North Carolina 27835-7006 Part No. R30XMS3/TG 9/2011 Litho in U.S.A.

Visit us online at www.hysteramericas.com or call us at 1-800-HYSTER-1.

Hyster and are registered trademarks of Hyster Company. UNISQUIRCE is a trademark of Hyster Company. Hyster products are subject to change without notice.

The Hyster Company products included in this document may be covered by US Patent 6,684,148, and other patents pending. Truck on cover shown with optional equipment. ©2011 Hyster Company. All rights reserved